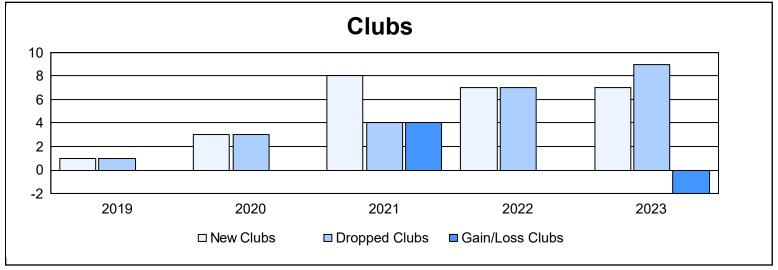
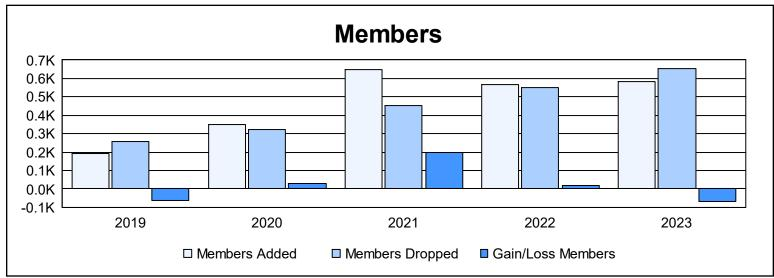
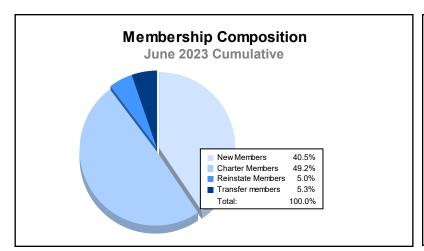
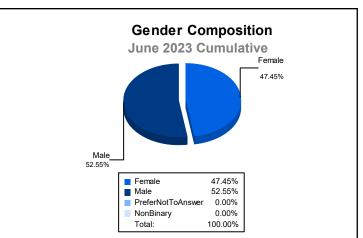
District A 711 As of June 2023 Cumulative

Year	New Clubs	Dropped Clubs	Gain/ Loss Clubs	New Members	Charter Members	Reinstate Members	Transfer Members	Total Member Added	Total Members Dropped	Gain/ Loss Members
2018-2019	1	1	0	128	48	12	6	194	259	-65
2019-2020	3	3	0	132	162	28	30	352	321	31
2020-2021	8	4	4	321	275	40	12	648	453	195
2021-2022	7	7	0	278	221	34	34	567	548	19
2022-2023	7	9	-2	236	287	29	31	583	654	-71
Average	5	5	0	219	199	29	23	469	447	22









MBR0065 Page 2 of 2 5/10/2024 0:27:24PM